

Economics

ECONOMIC INSIGHTS

August 9, 2023

Canadian consumer: Cracks beginning to show

by Andrew Grantham andrew.grantham@cibc.com and Katherine Judge katherine.judge@cibc.com

The resilience of the Canadian consumer has been one of the biggest surprises of 2023 so far, and a key factor behind the Bank of Canada restarting its rate hike campaign in June. Indeed, stronger-than-anticipated household consumption has accounted for the entirety of the upgrade to the BoC's GDP forecast since the start of the year (Chart 1).

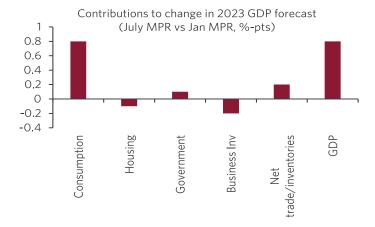
However, cracks are starting to show, with the recovery in services consumption stalling at a level still below its prepandemic trend, and households starting to fall behind on some of their debt repayments. Because of that, consumer spending is expected to see little growth over the balance of 2023 and into 2024, resulting in a close brush with recession (Table 1, p5). That will open up some additional slack within the economy, seeing inflation ease further next year and allowing interest rate cuts to start before the middle of 2024 (Table 3, p6).

Resilient, but not strong

One of the reasons why consumption hasn't fallen or slowed yet, even after historically swift rate hikes, is that the level of spending wasn't particularly strong to begin with. While real consumer spending has continued to rise swiftly on average since rates starting to head higher (Chart 2, left), much of that spending can be linked to the reopening of the economy following Covid-19 lockdowns, as well as an easing of supply chain issues. The level of consumer spending, particularly in per capita terms, remains well below the trend it was on before the pandemic and relative to the 2017 rate hiking cycle. (Chart 2,

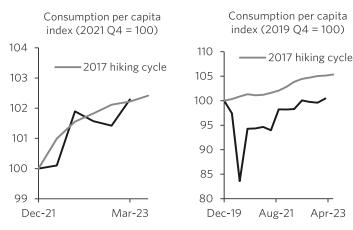
In particular, the rotation of consumer spending away from goods and back towards services that everyone was talking about before interest rates headed higher, has not fully happened. While goods spending has eased back close to its

Chart 1: Consumer resilience drove upside surprises in growth this year



Source: Bank of Canada, CIBC

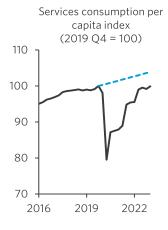
Chart 2: Consumption per capita — strength since 2021 (L) belied by perspective since 2019 (R)

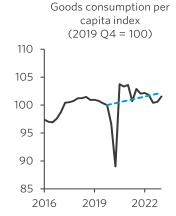


Source: Statistics Canada, CIBC

Apr-23

Chart 3: Services consumption has recovered (L), but is further below its pre-pandemic trend than goods (R)





Source: Statistics Canada, CIBC

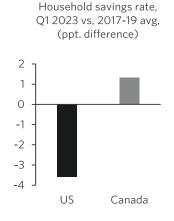
pre-pandemic trend (Chart 3, left) the recovery in services spending has slowed even at a level still well below its pre-pandemic trend (Chart 3, right). That could reflect a structural shift in spending patterns owing to the extension of remote work, which has limited demand for services, while boosting demand for durable goods. The excess demand that the Bank of Canada continues to refer to doesn't really look excessive at all—at least compared to the spending behaviour of households prior to the pandemic. Instead, the excess demand is a combination of a recovery in demand, and a disappointing recovery in supply, not an overheated consumer sector. Indeed, consumption looks to have contracted in Q2 after a bounce Q1.

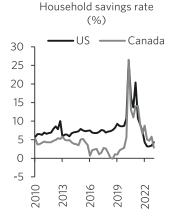
Moreover, consumers in Canada remain more cautious than they were prior to 2020. While the household savings rate has fallen from the heights seen during the pandemic, it remains above the very low levels that were common just before the pandemic started. That's in contrast to US households, who are saving less than they were in the prior cycle in order to maintain an elevated level of spending (Chart 4, left and right). While Canadian households' credit card balances are now back to their earlier trend (Chart 5, left), after having been run down dramatically during the pandemic, lines of credit are seeing less use in this higher interest rate environment (Chart 5, right). The gap between the current balance on lines of credit and the pre-pandemic trend is roughly \$20bn, or \$1.4% of annual consumer spending.

Early signs of struggles

Despite the fairly cautious attitude of Canadian households, there are early indications that some are struggling in this higher interest rate environment. While bankruptcies remain historically low (Chart 6, left), proposals have risen above their pre-pandemic level even on a per capita basis (Chart 6, right). The proportion of indebted households that are behind with

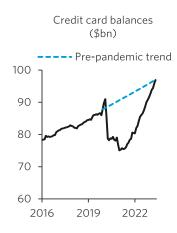
Chart 4: Savings rate above pre-pandemic in Canada (L), but still low in absolute terms (R)





Source: Statistics Canada, BEA, CIBC

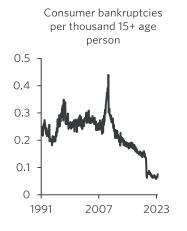
Chart 5: Credit card balances back to pre-pandemic norms (L), but lines of credit still contained (R)

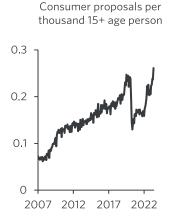




Source: Statistics Canada, CIBC

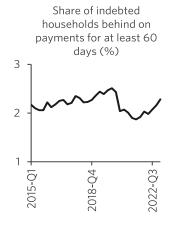
Chart 6: Bankruptcies contained (L), but proposals elevated (R)

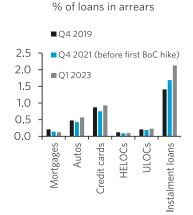




Source: ISED, Statistics Canada, CIBC

Chart 7: More Canadians falling behind on debt payments (L), and arrears have risen (R)



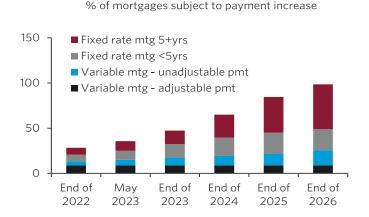


Source: Bank of Canada, CIBC

their monthly payments remains fairly low by historical standards (Chart 7, left), but that the fact that could reflect many mortgages have yet to be reset at higher interest rates. The proportion of loans in arrears for other types of consumer loans have generally risen more and most are now at levels above pre-pandemic norms (Chart 7, right).

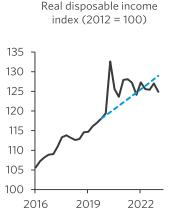
While the biggest test for mortgage renewals will come in 2025 and 2026, when many of the mortgages taken out during the pandemic are up for renewal, that doesn't mean that the remainder of 2023 and 2024 won't bring difficult decisions for some households. Indeed, from mid-2023 to the end of 2024, roughly one third of mortgages outstanding will need to be refinanced at a higher interest rate (Chart 8). Defaults are unlikely to soar given that the vast majority of these mortgages will be on units that are worth more than when purchased, so the sale of the property is still an exit strategy. But it will act to further restrict the amount of disposable income that households have to make other purchases.

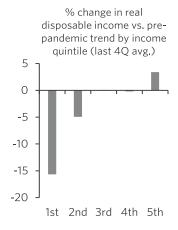
Chart 8: Hit from mortgages resetting at higher rates still in the pipeline



Source: Bank of Canada

Chart 9: Real incomes eroded by inflation (L), particularly for lower income earners that have higher marginal propensities to spend (R)





Source: Statistics Canada, CIBC

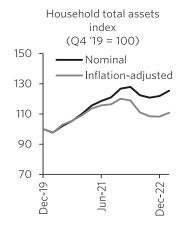
And the trend in disposable incomes isn't particularly strong to begin with, particularly in inflation adjusted terms. Indeed, real incomes have trended broadly sideways since 2020 and are now approximately 3% below their pre-pandemic trend (Chart 9, left). Lower income earners, who have the highest propensity to spend out of any additional incomes, have seen the weakest trend in real incomes (Chart 9, right).

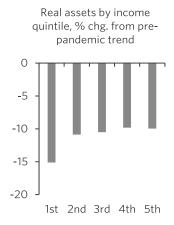
The ability to supplement real spending by running down savings or tapping into increased wealth has also been restricted by inflation. Although some households still have savings to fall back on that were accumulated during the pandemic, the overall financial wealth of households (including other assets as well as savings) has fallen short of its priorcycle trend across incomes quintiles (Chart 10, left and right).

Cracks getting wider from here

The cracks that are starting to show up in Canadian consumers' spending behaviour and finances are expected to get gradually

Chart 10: Real household assets well below pre-pandemic trends across income quintiles





Source: Statistics Canada, CIBC

wider, as more households refinance mortgages at higher interest rates, and as the unemployment rate drifts higher. However, these cracks aren't expected to turn into a chasm, in part due to the fact that households have already started to make some adjustments and aren't spending excessively relative to pre-2020 norms. That also means that consumer spending doesn't need to crater in order to bring inflation back to a 2% target. Indeed, very modest growth in household spending on average during the second half of 2023 and into 2024, would still likely be consistent with 2% inflation by the second half of next year.

Table 1: Canada forecast detail (real % change, SAAR, unless otherwise noted)

Variable	23Q1A	23Q2F	23Q3F	23Q4F	24Q1F	24Q2F	24Q3F	24Q4F	2022A	2023F	2024F
Real GDP Growth (AR)	3.1	1.3	0.8	-0.2	0.6	0.5	1.4	1.7	3.4	1.6	0.7
Real Final Domestic Demand (AR)	2.6	0.2	1.2	-0.1	1.0	0.8	1.8	2.0	2.7	0.9	0.9
Household Consumption (AR)	5.7	-0.7	1.3	-0.7	0.7	0.2	1.0	1.7	4.8	2.2	0.4
All Items CPI Inflation (Y/Y)	5.1	3.5	3.4	3.0	2.9	2.1	1.9	1.7	6.8	3.7	2.2
Unemployment Rate (%)	5.0	5.2	5.6	6.0	6.2	6.2	6.0	5.8	5.3	5.4	6.1

Table 2: US forecast detail (real % change, SAAR, unless otherwise noted)

Variable	23Q1A	23Q2A	23Q3F	23Q4F	24Q1F	24Q2F	24Q3F	24Q4F	2022A	2023F	2024F
Real GDP Growth (AR)	2.0	2.4	0.9	-1.1	0.6	0.7	1.0	1.4	2.1	1.8	0.6
Real Final Sales (AR)	4.2	2.3	0.6	-0.8	0.5	0.7	1.0	1.3	1.3	2.3	0.5
All Items CPI Inflation (Y/Y)	5.8	4.0	3.2	2.6	2.3	1.9	1.8	2.1	8.0	3.9	2.0
Core CPI Inflation (Y/Y)	5.6	5.2	4.3	3.2	2.4	1.8	1.6	1.7	6.2	4.5	1.9
Unemployment Rate (%)	3.5	3.6	3.7	4.1	4.3	4.3	4.3	4.2	3.6	3.7	4.3

Table 3: Canadian interest rates (end of period)

Variable	2023 8-Aug	2023 Sep	2023 Dec	2024 Mar	2024 Jun	2024 Sep	2024 Dec
Overnight target rate	5.00	5.25	5.25	5.25	4.50	4.00	3.50
98-Day Treasury Bills	5.05	5.25	5.20	5.00	4.25	3.90	3.35
2-Year Government Bond	4.51	4.85	4.70	4.30	3.50	3.20	2.80
10-Year Government Bond	3.47	3.55	3.45	3.25	3.00	2.90	2.75
30-Year Government Bond	3.38	3.45	3.30	3.25	3.00	2.90	2.85
Canada - US T-Bill Spread	-0.37	-0.55	-0.55	-0.60	-0.60	-0.45	-0.75
Canada - US 10-Year Bond Spread	-0.55	-0.35	-0.35	-0.25	-0.25	0.00	0.00
Canada Yield Curve (10-year — 2-year)	-1.04	-1.30	-1.25	-1.05	-0.50	-0.30	-0.05

Table 4: US Interest rates (end of period)

Variable	2023 8-Aug	2023 Sep	2023 Dec	2024 Mar	2024 Jun	2024 Sep	2024 Dec
Federal funds rate	5.375	5.625	5.625	5.625	5.125	4.625	4.125
91-Day Treasury Bills	5.42	5.80	5.75	5.60	4.85	4.35	4.10
2-Year Government Note	4.77	4.90	4.70	4.30	3.60	3.00	2.80
10-Year Government Note	4.02	3.90	3.80	3.50	3.25	2.90	2.75
30-Year Government Bond	4.19	4.00	3.80	3.75	3.45	3.30	3.20
US Yield curve (10-year — 2-year)	-0.75	-1.00	-0.90	-0.80	-0.35	-0.10	-0.05

Table 5: Foreign exchange rates

Exchange rate	2023 8-Aug	2023 Sep	2023 Dec	2024 Mar	2024 Jun	2024 Sep	2024 Dec
CAD-USD	0.74	0.75	0.76	0.76	0.77	0.78	0.78
USD-CAD	1.35	1.33	1.31	1.31	1.30	1.29	1.28
USD-JPY	143	141	135	125	122	120	118
EUR-USD	1.09	1.08	1.11	1.13	1.14	1.15	1.15
GBP-USD	1.27	1.26	1.28	1.30	1.31	1.32	1.32
AUD-USD	0.65	0.66	0.68	0.69	0.69	0.70	0.70
USD-CNY	7.22	7.15	7.00	6.85	6.75	6.70	6.70
USD-BRL	4.92	5.05	5.20	5.20	5.20	5.40	5.00
USD-MXN	17.20	17.50	18.00	18.50	19.00	19.20	19.00

Contacts:

Avery Shenfeld avery.shenfeld@cibc.com

Benjamin Tal benjamin.tal@cibc.com Andrew Grantham andrew.grantham@cibc.com

Ali Jaffery
ali.jaffery@cibc.com

Katherine Judge katherine.judge@cibc.com

FICC Strategy Ian Pollick ian.pollick@cibc.com

CIBC Capital Markets
PO Box 500
161 Bay Street, Brookfield Place
Toronto, Canada, M5J 2S8
Bloomberg @ CIBC

economics.cibccm.com

CIBC World Markets Inc., CIBC World Markets Corp., CIBC World Markets Plc., CIBC Australia Limited and certain other corporate banking and capital markets activities of Canadian Imperial Bank of Commerce operate under the brand name CIBC Capital Markets.

This report is issued and approved for distribution by (a) in Canada, CIBC World Markets Inc., a member of the Investment Industry Regulatory Organization of Canada, the Toronto Stock Exchange, the TSX Venture Exchange and a Member of the Canadian Investor Protection Fund, (b) in the United Kingdom, CIBC World Markets plc, which is regulated by the Financial Services Authority, and (c) in Australia, CIBC Australia Limited, a member of the Australian Stock Exchange and regulated by the ASIC (collectively, "CIBC") and (d) in the United States either by (i) CIBC World Markets Inc. for distribution only to U.S. Major Institutional Investors ("MII") (as such term is defined in SEC Rule 15a-6) or (ii) CIBC World Markets Corp., a member of the Financial Industry Regulatory Authority. U.S. MIIs receiving this report from CIBC World Markets Inc. (the Canadian broker-dealer) are required to effect transactions (other than negotiating their terms) in securities discussed in the report through CIBC World Markets Corp. (the U.S. broker-dealer).

This report is provided, for informational purposes only, to institutional investor and retail clients of CIBC World Markets Inc. in Canada, and does not constitute an offer or solicitation to buy or sell any securities discussed herein in any jurisdiction where such offer or solicitation would be prohibited. This document and any of the products and information contained herein are not intended for the use of private investors in the United Kingdom. Such investors will not be able to enter into agreements or purchase products mentioned herein from CIBC World Markets plc. The comments and views expressed in this document are meant for the general interests of wholesale clients of CIBC Australia Limited.

This report does not take into account the investment objectives, financial situation or specific needs of any particular client of CIBC. Before making an investment decision on the basis of any information contained in this report, the recipient should consider whether such information is appropriate given the recipient's particular investment needs, objectives and financial circumstances. CIBC suggests that, prior to acting on any information contained herein, you contact one of our client advisers in your jurisdiction to discuss your particular circumstances. Since the levels and bases of taxation can change, any reference in this report to the impact of taxation should not be construed as offering tax advice; as with any transaction having potential tax implications, clients should consult with their own tax advisors. Past performance is not a guarantee of future results.

The information and any statistical data contained herein were obtained from sources that we believe to be reliable, but we do not represent that they are accurate or complete, and they should not be relied upon as such. All estimates and opinions expressed herein constitute judgments as of the date of this report and are subject to change without notice. This report may provide addresses of, or contain hyperlinks to, Internet web sites. CIBC has not reviewed the linked Internet web site of any third party and takes no responsibility for the contents thereof. Each such address or hyperlink is provided solely for the recipient's convenience and information, and the content of linked third-party web sites is not in any way incorporated into this document. Recipients who choose to access such third-party web sites or follow such hyperlinks do so at their own risk.

© 2023 CIBC World Markets Inc. All rights reserved. Unauthorized use, distribution, duplication or disclosure without the prior written permission of CIBC World Markets Inc. is prohibited by law and may result in prosecution.

The CIBC logo and "CIBC Capital Markets" are trademarks of CIBC, used under license.